
Year 2


All of our work for the next two weeks is based around the book 'Don't hog the hedge!' Please find todays learning tasks below.

The table below explains the tasks and you will find the resources underneath. Your child will know which challenge they usually access in each subject and which task will be appropriate for them.

	Year group:	2 Date: 18.06.20	
English	Don't hog the hedge! Please read the story again or retell it to your family. There is a Powerpoint of the story or you can listen or read to the e –book.		
	Bronze	Silver	Gold
	Choose a thought and speech bubble sheet to complete to show what the character is thinking and saying.	Choose at least 2 thought and speech bubble sheets to complete to show what the character is thinking and saying.	Choose 3 or more thought and speech bubble sheets to complete to show what the character is thinking and saying.
Maths	Warm Up – follow this link to complete your maths warm up. <u>https://www.ictgames.com/rangeArranger/index.html</u> This is a game linked to ordering numbers.		
	Bronze	Silver	Gold
	Today there are a variety of addition and subtraction challenge cards to complete. Try the ones with one star in the top corner.	Today there are a variety of addition and subtraction challenge cards to complete. Try the ones with two stars in the top corner.	Today there are a variety of addition and subtraction challenge cards to complete. Try the ones with three stars in the top corner.
Reading	Choose an activity from the reading Bingo sheet.		
Phonics	Follow the link to <u>https://www</u> learn about silent letters and pla	<u>.bbc.co.uk/bitesize/topics/zcgv39</u> y the games.	q/articles/zy4fdxs

Unless otherwise specified, please complete the tasks in either your home learning book or print out the document below.






Don't Hog the Hedge! Speech and Thought Bubbles

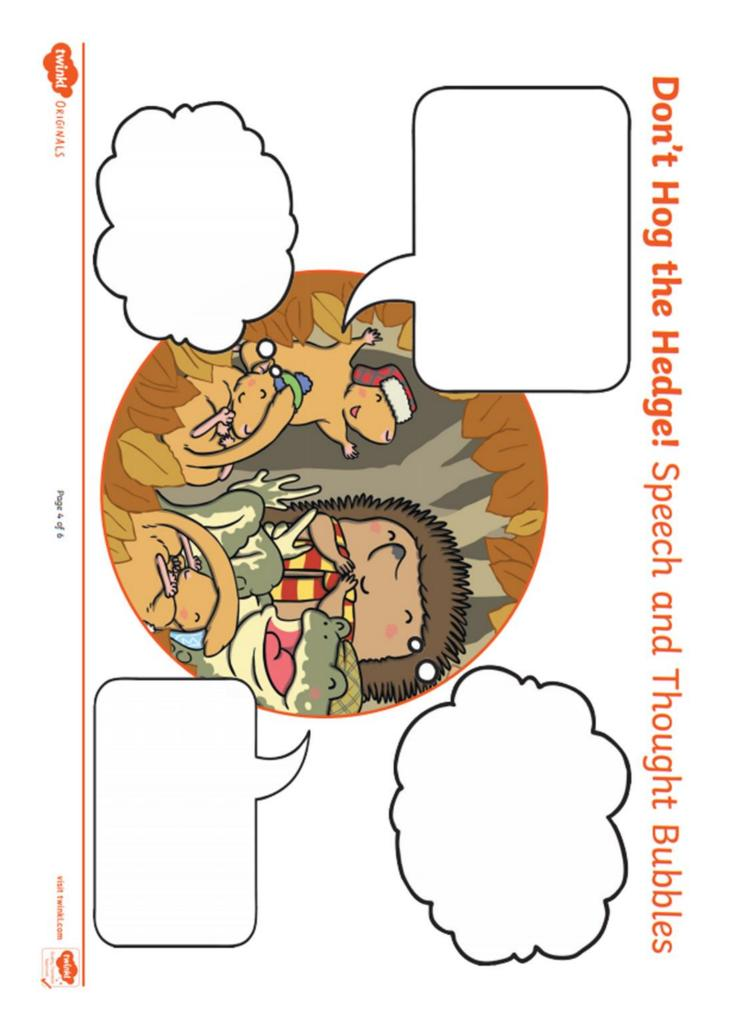


Page 3 of 6





Don't Hog the Hedge! Speech and Thought Bubbles





Page 5 of 6





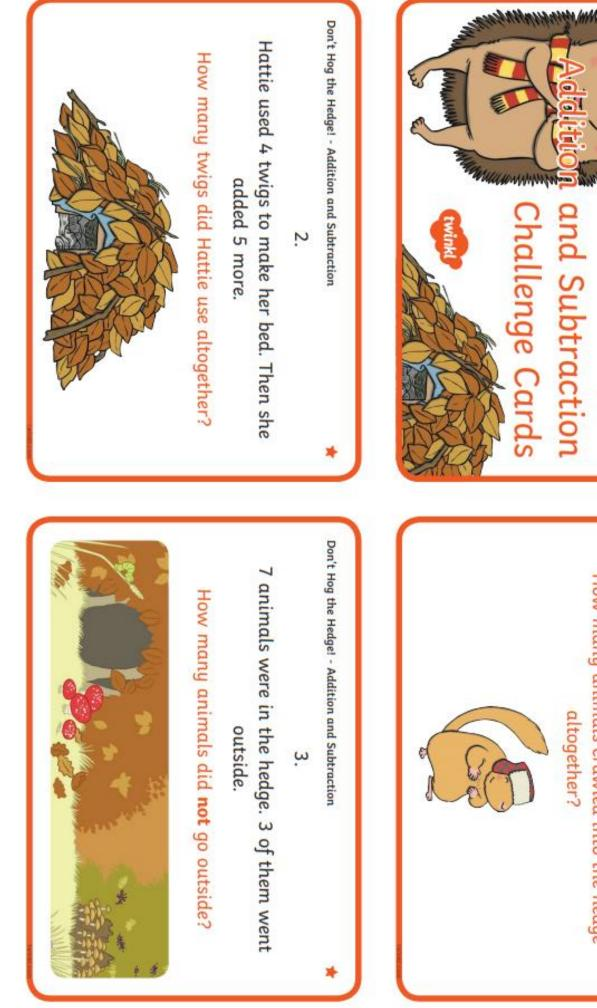
Don't Hog the Hedge! Speech and Thought Bubbles



Page 6 of 6





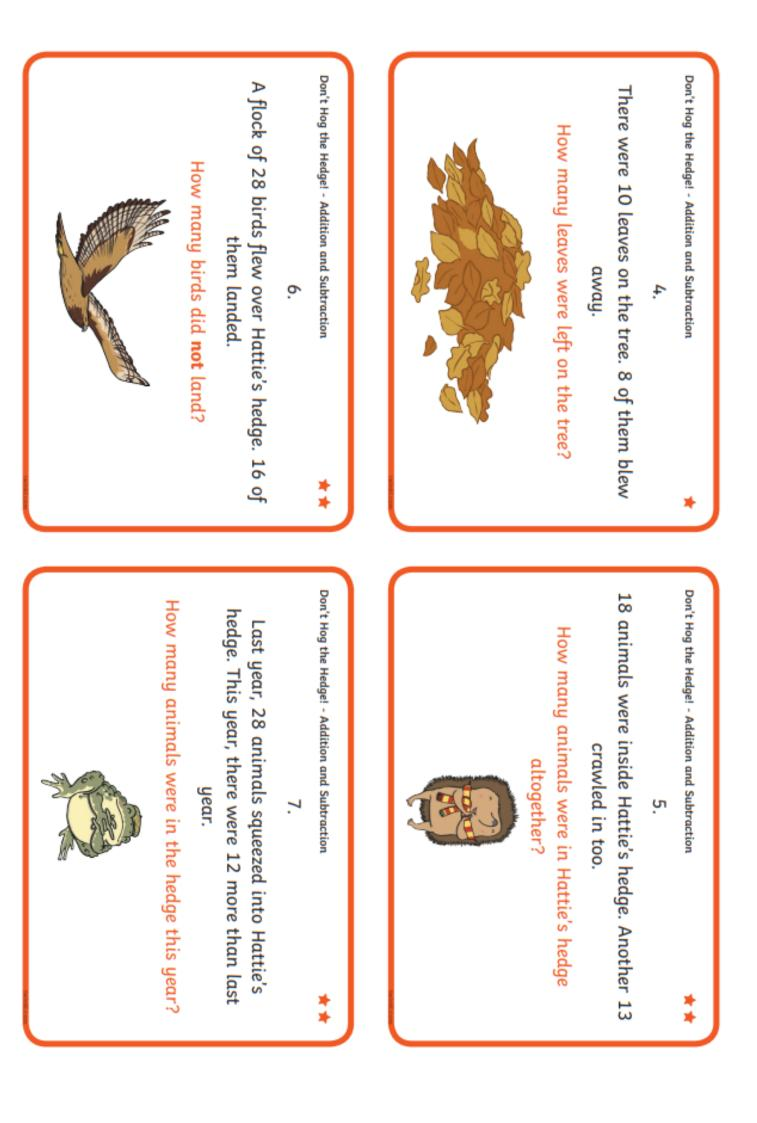


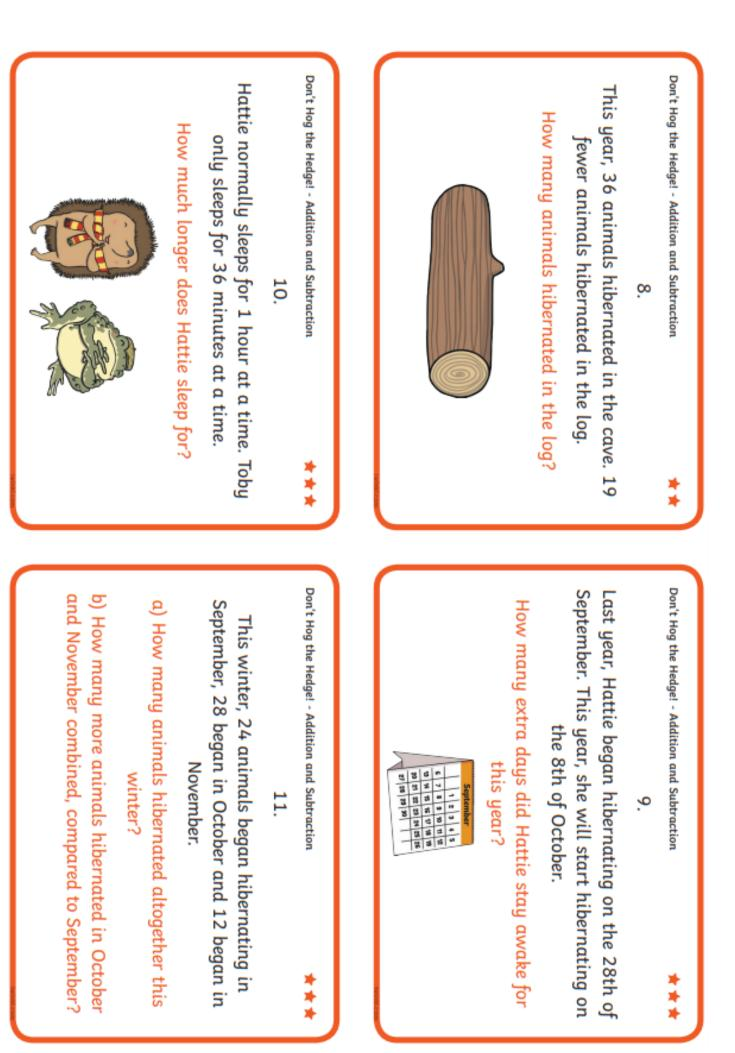


Don't Hog the Hedge! - Addition and Subtraction

1 hedgehog and 3 dormice crawled into the hedge.

How many animals crawled into the hedge





nd her food?	How long does it take Hattie to find her food?
nter takes 12 ies to find the	Finding the food she needs for winter takes 12 days less than the total time it takes to find the leaves and sticks.
f the leaves she her 15 days to • den.	It takes Hattie 23 days to find all of the leaves she will need to hibernate. It also takes her 15 days to find the sticks to make her den.
	12.
***	Don't Hog the Hedge! - Addition and Subtraction

**

Don't Hog the Hedge! Multiplication and Division Challenge Cards

Answers

- 1) 4 2) 9 3) 4 4) 2

- 5) 31 6) 12 7) 40

- 8) 17 9) 10 days 10) 24 minutes
- 11) a) 64 b) 16
- 12) 26 days