

Calculation policy: Addition

Key language: sum, total, parts and wholes, plus, add, altogether, more, 'is equal to' is the same as'.

| Concrete | Pictorial | Abstract |
|---|--|--|
| Combining two parts to make a whole (use other resources too e.g. eggs, shells, teddy bears, cars). | Children to represent the cubes using dots or crosses. They could put each part on a part whole model too. | 4+3=7 Four is a part, 3 is a part and the whole is seven. |
| Counting on using number lines using cubes or Numicon. | A bar model which encourages the children to count on, rather than count all. | The abstract number line: What is 2 more than 4? What is the sum of 2 and 4? What is the total of 4 and 2? 4 + 2 |



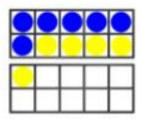
Regrouping to make 10; using ten frames and counters/cubes or using Numicon.

6+5

| | ø | • | • | • | 9 | *** | • | 9 | |
|---|---|---|---|---|---|-----|---|---|---|
| * | * | ٠ | 0 | 0 | * | F | F | F | Ì |



Children to draw the ten frame and counters/cubes.



Children to develop an understanding of equality e.g.

$$6 + \Box = 11$$

$$6 + 5 = 5 + \Box$$

$$6 + 5 = \Box + 4$$


TO + O using base 10. Continue to develop understanding of partitioning and place value.

41+8





Children to represent the base 10 e.g. lines for tens and dot/crosses for ones.



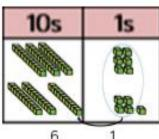
41+8



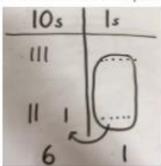
1+8=940+9=49



TO + TO using base 10. Continue to develop understanding of partitioning and place value. 36 + 25



ChidIren to represent the base 10 in a place value chart.

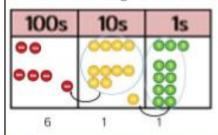


Looking for ways to make 10.

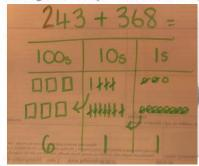
Formal method: +25



Use of place value counters to add HTO + TO, HTO + HTO etc. When there are 10 ones in the 1s column- we exchange for 1 ten, when there are 10 tens in the 10s column- we exchange for 1 hundred.



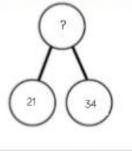
Chidren to represent the counters in a place value chart, circling when they make an exchange.



243

+368 611

Conceptual variation; different ways to ask children to solve 21 + 34



| | ? |
|----|----|
| 21 | 34 |

Word problems:

In year 3, there are 21 children and in year 4, there are 34 children. How many children in total?

21 + 34 = 55. Prove it

21

+34

21+34=

= 21 + 34

Calculate the sum of twenty-one and thirty-four.

| DD | DDD. |
|-------|---------|
| HH | EBE |
| EE | EEE |
| EE | |
| Him + | EHHonor |

Missing digit problems:

| 10s | 1s |
|-----|----|
| 00 | 0 |
| 000 | ? |
| ? | 5 |

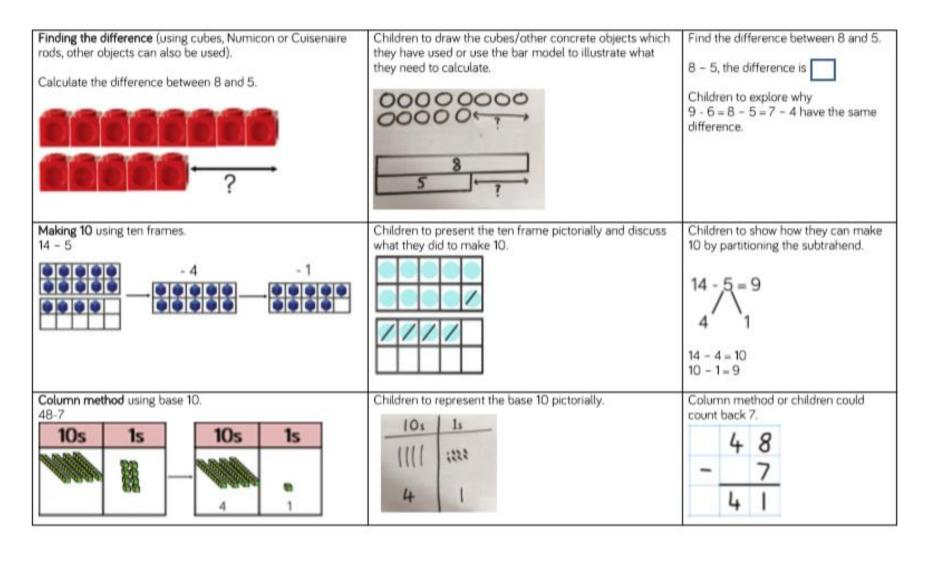


Calculation policy: Subtraction

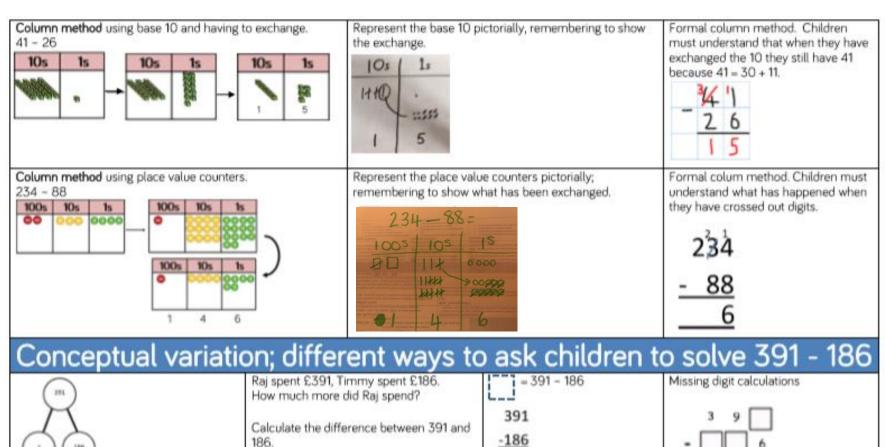
Key language: take away, less than, the difference, subtract, minus, fewer, decrease.

| Concrete | Pictorial | Abstract | |
|---|--|---|--|
| Physically taking away and removing objects from a whole (ten frames, Numicon, cubes and other items such as beanbags could be used). | Children to draw the concrete resources they are using and cross out the correct amount. The bar model can also be used. | 4-3= | |
| 4-3=1 | X X X | 3 7 2 3 | |
| Counting back (using number lines or number tracks) children start with 6 and count back 2. | Children to represent what they see pictorially e.g. | Children to represent the calculation on a number line or number track an show their jumps. Encourage children to use an empty number line | |
| 1 2 3 4 5 6 7 8 9 10 | 12345678910 | 0 456 | |
| NB Jumps on the number drawn BELOW-not above | line when subtracting are to be as shown here | | |









What is 186 less than 391?



Calculation policy: Multiplication

Key language: double, times, multiplied by, the product of, groups of, lots of, equal groups.

| Concrete | Pictorial | Abstract |
|---|---|---|
| Repeated grouping/repeated addition 3 × 4 4 + 4 + 4 There are 3 equal groups, with 4 in each group. | Children to represent the practical resources in a picture and use a bar model. | $3 \times 4 = 12$ $4 + 4 + 4 = 12$ |
| Number lines to show repeated groups- 3 × 4 Cuisenaire rods can be used too. | Represent this pictorially alongside a number line e.g.: | Abstract number line showing three jumps of four. $3 \times 4 = 12$ |



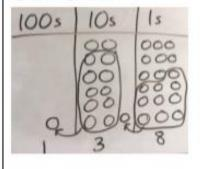
| Use arrays to illustrate commutativity counters and other objects can also be used. 2 × 5 = 5 × 2 2 lots of 5 5 lots of 2 | Children to represent the arrays pictorially. | Children to be able to use an array to write a range of calculations e.g. $10 = 2 \times 5$ $5 \times 2 = 10$ $2 + 2 + 2 + 2 + 2 = 10$ $10 = 5 + 5$ |
|--|---|--|
| Partition to multiply using Numicon, base 10 or Cuisenaire rods. 4 × 15 | Children to represent the concrete manipulatives pictorially. | Children to be encouraged to show the steps they have taken. **15 **10 ** 4 * 40 **5 * 4 * 20 **40 **20 **60 A number line can also be used |
| Formal column method with place value counters (base 10 can also be used.) 3 × 23 | Children to represent the counters pictorially. $ \begin{array}{c cccc} 23 \times 6 &= \\ & 20 & 3 \\ \hline 6 & 11 & 000 \\ \hline 11 & 000 & + 18 \\ \hline 120 & 18 & 138 \end{array} $ | Children to record what it is they are doing to show understanding. 3×23 $3 \times 20 = 60$ $3 \times 3 = 9$ $0 \times 3 \times 60 + 9 = 69$ 23 $0 \times 3 \times 3 = 9$ |



Formal column method with place value counters. 6 x 23

100s 10s 1s

Children to represent the counters/base 10, pictorially e.g. the image below.



Formal written method

$$6 \times 23 =$$

23

When children start to multiply 3d × 3d and 4d × 2d etc., they should be confident with the abstract:

To get 744 children have solved 6×124 . To get 2480 they have solved 20×124 .

NB Tens are drawn as a line, not a circle as shown here

Conceptual variation; different ways to ask children to solve 6 × 23



Mai had to swim 23 lengths, 6 times a week.

How many lengths did she swim in one week?

With the counters, prove that 6×23 = 138

Find the product of 6 and 23

 $6 \times 23 =$



6 23

× 23 × 6

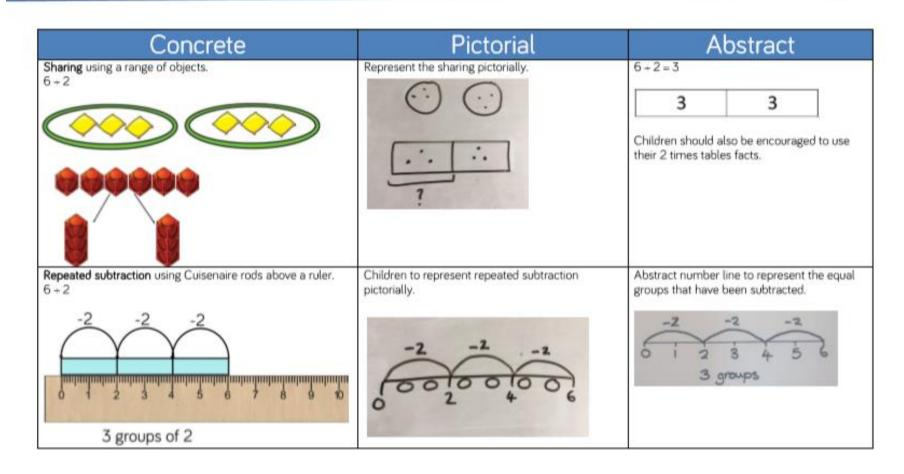
What is the calculation? What is the product?

| 100s | 10s | 1s |
|------|-------|-----|
| | 00000 | 000 |



Calculation policy: Division

Key language: share, group, divide, divided by, half.





2d + 1d with remainders using lollipop sticks. Cuisenaire rods, above a ruler can also be used.


13 - 4

Use of lollipop sticks to form wholes- squares are made because we are dividing by 4.



There are 3 whole squares, with 1 left over.

Children to represent the lollipop sticks pictorially.



There are 3 whole squares, with 1 left over.

13 + 4 - 3 remainder 1

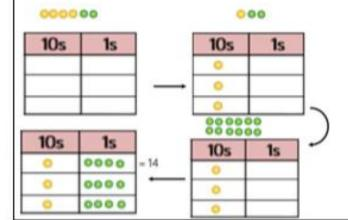
Children should be encouraged to use their times table facts; they could also represent repeated addition on a number line.

'3 groups of 4, with 1 left over'

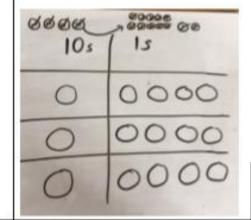


Sharing using place value counters.

42 + 3 = 14



Children to represent the place value counters pictorially.

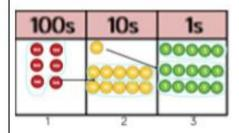


Children to be able to make sense of the place value counters and write calculations to show the process.

NB Tens are drawn as a line, not a circle as shown here



Short division using place value counters to group. 615 ÷ 5



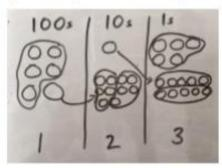
- 1. Make 615 with place value counters.
- 2. How many groups of 5 hundreds can you make with 6 hundred counters?
- 3. Exchange 1 hundred for 10 tens.
- 4. How many groups of 5 tens can you make with 11 ten counters?
- 5. Exchange 1 ten for 10 ones.

100s

1000s

6. How many groups of 5 ones can you make with 15 ones?

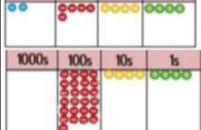
Represent the place value counters pictorially.



Children to the calculation using the short division scaffold.

NB Tens are drawn as a line, hundreds as a square-not a circle as shown here

Long division using place value counters 2544 + 12



We can't group 2 thousands into groups of 12 so will exchange them.

We can group 24 hundreds into groups of 12 which leaves with 1 hundred.



| 1000s | 100s | 10s | 1s |
|-------|------|------|------|
| | 0000 | 0000 | 0000 |
| | 0000 | 9990 | 1 |
| | 8888 | | |

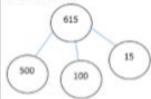
After exchanging the hundred, we have 14 tens. We can group 12 tens into a group of 12, which leaves 2 tens.

| 1000s | 100s | 10s | 1s |
|-------|------|------|-------------|
| | 0000 | 9999 | **** |
| | 0000 | 0000 | 8888 |
| | 3555 | | 8888 |

After exchanging the 2 tens, we 12 2544 have 24 ones. We can group 24 ones into 2 group of 12, which leaves no remainder. 14 12 24 24

Conceptual variation; different ways to ask children to solve 615 ÷ 5

Using the part whole model below, how can you divide 615 by 5 without using short division?



I have £615 and share it equally between 5 bank accounts. How much will be in each account?

615 pupils need to be put into 5 groups. How many will be in each group?

5 615

615 + 5 =

= 615 + 5

What is the calculation? What is the answer?

