
All of our work for the next two weeks is based around the book 'Don't hog the hedge!' Please find todays learning tasks below.

The table below explains the tasks and you will find the resources underneath. Your child will know which challenge they usually access in each subject and which task will be appropriate for them.

	Year group:	2 Date: 19.06.20		
English Don't Hodge! Hedge!	Don't hog the hedge! Please read the story again or you can listen or read to the e	retell it to your family. There is -book.	a Powerpoint of the story or	
	Bronze	Silver	Gold	
	Today you are going to write a character description one of the characters. Can you use some of the words from the word mat and then describe them in sentences? You can use the outline below if you like or write it into your book.	Today you are going to write a character description one of the characters. Can you use some of the words from the word mat and then describe them in sentences? You can use the outline below if you like or write it into your book.	Today you are going to write a character description one of the characters. Can you use some of the words from the word mat and then describe them in sentences? You can use the outline below if you like or write it into your book.	
Maths	Warm Up – follow this link to complete your maths warm up.			
	https://www.bbc.co.uk/bitesize/topics/zqbg87h			
	This is a game linked to multiplying and dividing.			
	Bronze	Silver	Gold	
	Today there are a variety of multiplication and division challenge cards to complete. Try the ones with one star in the top corner.	Today there are a variety of multiplication and division challenge cards to complete. Try the ones with two stars in the top corner.	Today there are a variety of multiplication and division challenge cards to complete. Try the ones with three stars in the top corner.	
Reading Phonics	Choose an activity from the re Log in to Spellingshed and pla	ading Bingo sheet. ay to boost your score and mov	e up your class leader board.	

Unless otherwise specified, please complete the tasks in either your home learning book or print out the document below.

Don't Hog the Hedge!


















space

leaves

tired

prepared





friends



hero

cosy



Don't Hog the Hedge!

Think about Hattie's character at the beginning and the end of the story. How would you describe her?

Beginning



Think about:

- what Hattie might be thinking;
- how Hattie might be feeling;
- · how Hattie makes other characters feel;
- what Hattie does for others.

grumble	cosy	comfy	hedgehog	Key words:


edgehog	cross	happy
omfy	content	snuggle
hso	prepare	angry
rumble	annoyed	friends





Don't Hog the Hedge!

Think about Hattie's character at the beginning and the end of the story. How would you describe her?



End

Think about:

- the expressions on Hattie's face and how they show her feelings;
- the thoughts Hattie could be having about her situation;
- how Hattie reacts to other characters.



hibernation	cosy	comfortable	hedgehog
grunted	prepare	hero	grumbled
cramped	scolded	snuggled	spikes





TWINK ORIGINALS ***

Don't Hog the Hedge!

Think about Hattie's character at the beginning and the end of the story. How would you describe her?

	Beginning
	End





 Hattie invited 6 animals to share her hedge but double that amount turned up.

How many animals turned up to share her hedge?



Don't Hog the Hedge! Multiplication and Division Challenge Cards


Hattie found 14 tasty treats. Hattie and Toby shared them equally.

How many treats did each of them get?



Don't Hog the Hedge! Multiplication and Division Challenge Cards


 Last year, 10 spiders came to sleep in Hattie's hedge. This year only half of that amount came.



groups of 3. Dormice always travel in

How many dormice are there in

2 groups?





Don't Hog the Hedge! Multiplication and Division Challenge Cards

Toby must hop 20 metres to get to Hattie's hedge. He can only hop 5 metres each day.

How many days will it take Toby to get to the hedge?



Don't Hog the Hedge! Multiplication and Division Challenge Cards



6 bundles. 5. Hattie finds twigs in bundles of 10. She finds

How many twigs did Hattie find altogether?



Don't Hog the Hedge! Multiplication and Division Challenge Cards



This year, it can hold twice as many Last year, Hattie's hedge could hold 18 animals.

How many animals can the hedge hold this year?





Bats always fly in groups of 5.

If 10 groups of bats fly to Hattie's hedge, how many bats will there be altogether?



Don't Hog the Hedge! Multiplication and Division Challenge Cards



- 9. Hattie finds leaves in piles of 8. She needs ten times that number of leaves to make a bed.
- a) How many leaves does Hattie need to make a bed?
- b) How many piles of leaves will Hattie need to find?



Don't Hog the Hedge! Multiplication and Division Challenge Cards



- Every minute, 6 animals arrive at Hattie's hedge and ask her if they can stay.
- a) How many animals will arrive in 5 minutes?
- b) How many minutes would it take for 60 animals to arrive?



Don't Hog the Hedge! Multiplication and Division Challenge Cards



- 11. There are 12 animals in Hattie's hedge. There are equal amounts of bats, toads and bees.
- a) How many toads are in Hattie's hedge?
- b) How many animals in Hattie's hedge can fly?





12. Hattie decides to sell tickets to animals who want to enter her hedge. Hattie sells 8 tickets and makes £40.

How much does each ticket cost?



Don't Hog the Hedge! Multiplication and Division Challenge Cards

Answers

- 1) 12 animals
- 2) 7 treats
- 3) 5 spiders
- 4) 6 dormice
- 5) 60 twigs
- 6) 4 days
- 7) 36 animals
- 8) 50 bats
- 9) a) 80 leaves
- b) 10 piles
- 10) a) 30 animals
- b) 10 minutes
- 11) a) 4 toads b) 8 animals can fly
- 12) £5 each