Please find todays learning tasks below.

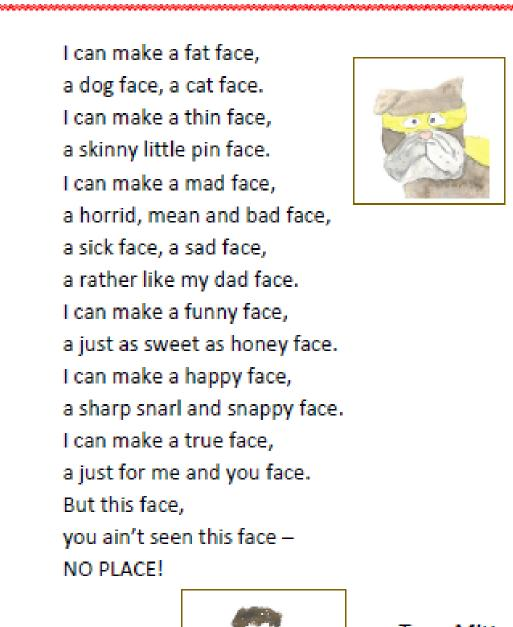
The table below explains the tasks and you will find the resources underneath. Your child will know which challenge they usually access in each subject and which task will be appropriate for them.

	Year group: 2 Date: 05.05.20							
English	Read and enjoy Make a Face (below)							
	by Tony Mitton							
	Bronze Gold Gold							
	Look at the poem again and this time find the rhyming words (don't include face). If you can print it out you could highlight the words but if not why don't you write them in a list	Thinking about the different faces in the poem, see if you can write two more lines in the same style. Use the sheet to help.	Thinking about the different faces in the poem, see if you can write four more lines in the same style. Use the sheet to help.					
Maths	don't you write them in a list. Move it is all around useven in the home! Maths is all around useven in the home! Go on a maths treasure hunt inside your home or garden. Where can you see examples of maths? Can you write clues for other people to follow to find different objects hidden around the house? How many examples can you find? Don't forget to share your photos or clues!							

	Bronze	Silver	Gold				
	Access White Rose Maths on the	Access White Rose Maths on the internet	Access White Rose Maths on the internet and				
	internet and watch the interactive	and watch the interactive lesson about	watch the interactive lesson about addition.				
	lesson about addition.	addition.	https://whiterosemaths.com/homelear				
	https://whiterosemaths.com/homelear	https://whiterosemaths.com/homelear	ning/year-2/				
	ning/year-2/	ning/year-2/	Home learning-Year 2 – Summer term week 3-				
	Home learning-Year 2 –Summer term	Home learning-Year 2 –Summer term week	Lesson 2-Comparing Number Sentences				
	week 3- Lesson 2-Comparing Number	3- Lesson 2-Comparing Number Sentences					
	Sentences		There is also a video on BBC Bitesize that links to				
		There is also a video on BBC Bitesize that	this activity.				
	There is also a video on BBC Bitesize	links to this activity.	https://www.bbc.co.uk/bitesize/tags/z7s22sg/ye				
	that links to this activity.	https://www.bbc.co.uk/bitesize/tags/z7s22s	ar-2-and-p3-lessons/1				
	https://www.bbc.co.uk/bitesize/tags/z7	g/year-2-and-p3-lessons/1	Daily lessons-Year 2-Maths.				
	s22sg/year-2-and-p3-lessons/1	Daily lessons-Year 2-Maths.					
	Daily lessons-Year 2-Maths.	These encoders the entities heless thet lists	Then complete the activity below that links to				
	Play the addition game below. You	Then complete the activity below that links	what you have just watched.				
	can either print out the game board	to what you have just watched.					
	or make your own. Don't worry if you						
	don't have counters, you could use						
	buttons, stones-anything at all!						
Reading	https://www.booktrust.org.uk/books-and-reading/have-some-fun/storybooks-and-games/A-hole-in-the-bottom-of-the-sea/						
_							
	Read along to 'A Hole in The Bottom of The Sea' adapted by Jessica Law.						
	Suffixes –ful and –less worksheet below.						
Phonics							
Other	Today's subject focus will be Geography.						
	Please read the PowerPoint about London landmarks that is on our website alongside today's						
	learning.						
	Can you match the landmark	Can you match the landmark photo, to its name and to the correct description? If you have a printer,					
	you could cut and stick to match the landmarks or you can write them on paper.						

## English Starter Task

### Make a Face





Tony Mitton

## English-Bronze

Moody Faces Let's really look at this poem Use coloured pens to highlight all the pairs of rhyming words you can find in the poem. (Don't include face!)

I can make a fat face, a dog face, a cat face. I can make a thin face, a skinny little pin face. I can make a mad face, a horrid, mean and bad face, a sick face, a sad face, a rather like my dad face. I can make a funny face, a just as sweet as honey face. I can make a happy face, a sharp snarl and snappy face. I can make a true face, a just for me and you face. But this face, you ain't seen this face -NO PLACE!

English - Silver

My Version of Make a Face

I can make a fat face, a dog face, a <mark>cat</mark> face I can make

I can make

But this face, you ain't seen this face – NO PLACE! <u>English – Gold</u>

My Version of Make a Face

I can make a fat face, a dog face, a cat face

I can make

I can make

I can make

I can make

But this face, you ain't seen this face – NO PLACE!

# Maths-Bronze

# Dice Addition 4-in-a-Row

You will need:

2 dice

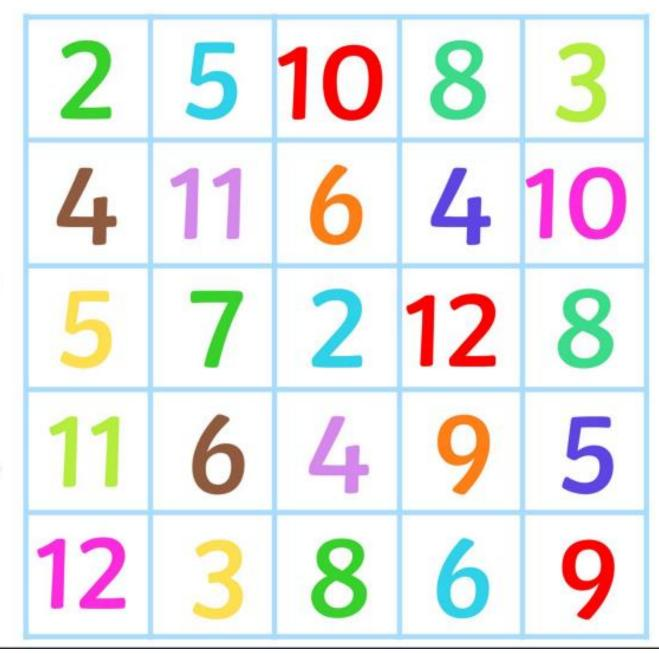
2 different coloured sets of 13 counters

The aim of the game is to get four of your own counters in a row.

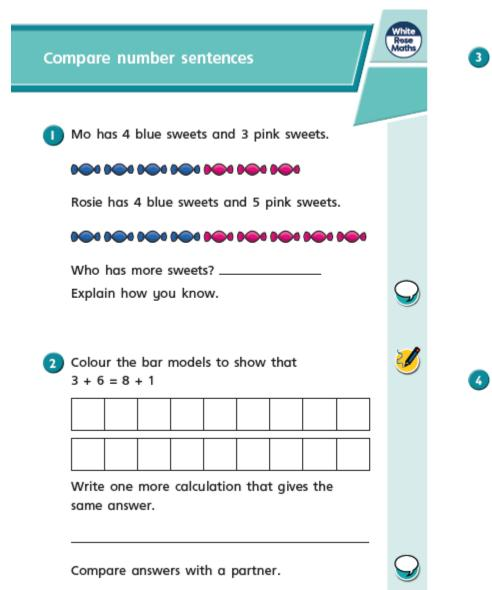
Roll the two dice. Add the numbers together and place a counter on that number. Take it in turns until a player wins or the board fills up.







## Maths Silver and Gold



2/

Draw counters to show 9 + 4

Draw counters to show 9 + 3

Write <, > or = to make the statement correct.

9 + 3 9 + 4

a) 3+5 (

c) 10 + 5 (

b) 7+2 ( ) 4+2

Write <, > or = to make the statements correct.

) 3 + 9

9+6

O White Rose Maths 2019

5 Cross out counters to show 9 – 3

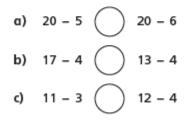


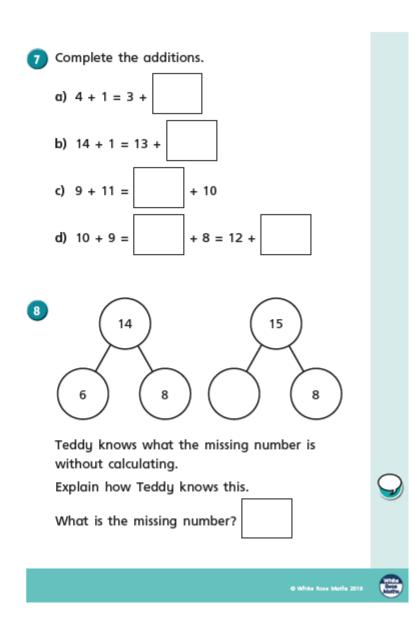
Cross out counters to show 9 - 4



Write <, > or = to make the statement correct. 9 - 3  $\bigcirc$  9 - 4

Write <, > or = to make the statements correct.





# Adding -ful or -less

I can add the suffixes -ful and -less to words to make adjectives.

I can add the suffixes -ful and -less to words ending in y.

### 1. Add -ful to these words to make an adjective.

Word	Adjective
help	help
thought	thought
force	force
mercy	merci

#### 2. Add -less to these words to make an adjective.

Word.	Adjective
care	care
thought	thought
pain	pain
penny	penni

#### 3. Choose the correct adjective to complete these sentences.

The injection was	
(painful / painless)	
My mum always thinks about other people. She is very	
	(thoughtful / thoughtless)
I helped dad to wash the car. He said I was very	
	(helpful / helpless)

Ť

