Please find today's learning tasks below.

The table below explains the tasks and you will find the resources underneath.

	Year group: Year 3	1 Date:27/03/20	
	Bronze	Silver	Gold
English	Can you finish writing your story? Remember to use your plan. Remember to use finger spaces, full stops, a capital letter for the start of your sentence and your best handwriting.	<ul> <li>Can you finish writing your story? Remember to use your plan.</li> <li>Remember to include-</li> <li>Capital letters for the beginning of sentences.</li> <li>Full stops and commas.</li> <li>Finger spaces.</li> <li>Your best handwriting.</li> <li>Story language (Once upon a time, One bright sunny day)</li> <li>What the characters say (Toby shouted)</li> </ul>	<ul> <li>Can you finish writing your story? Remember to use your plan.</li> <li>Remember to include-</li> <li>Capital letters for the beginning of sentences and names.</li> <li>Full stops, commas, exclamation marks and question marks.</li> <li>Your best handwriting.</li> <li>Story language (Once upon a time, One bright sunny day)</li> <li>What the characters say using a range of speech verbs e.g. shouted, whispered etc.</li> <li>Extended sentences (using and, but, so, because etc)</li> </ul>
Maths-	Log in to TT Rockstars—garage. Practise counting on and back to and form 20. Complete the number sequences for the bronze activity (write them in your book).	Log in to TT Rockstars—garage. Count in twos. Can you say them in different ways? (e.g. loudly, quietly, in a happy voice) Now represent the numbers using pairs of socks. How many groups of 2 do you have?	Log in to TT Rockstars—garage Counting on and back in 2s. Can you complete the sequences? Counting on in 5s. Can you complete the number sequences?
Phonics/ Reading	Can you read the ai words? Can you practise writing the ai words?	Please complete the phonics real and nonsense words sheet provided. Can you read all of the alien (nonsense) words and all of the real words?	
Other - Art	Draw a picture of what you can see out of your window. Can you add colours to your picture?	Draw a picture of what you can see out of your window. Can you use different pencil techniques to add detail to the parts of your picture? Look at the different patterns provided to see if you could add any to your drawing.	Draw a Draw a picture of what you can see out of your window. Can you use different pencil techniques to add detail to the parts of your picture? Look at the different patterns provided to see if you could add any to your drawing. Can you also add shading to your picture for the areas of light and dark? See the example below.

Bronze- 27.03.20

Count on and back to/from 20.

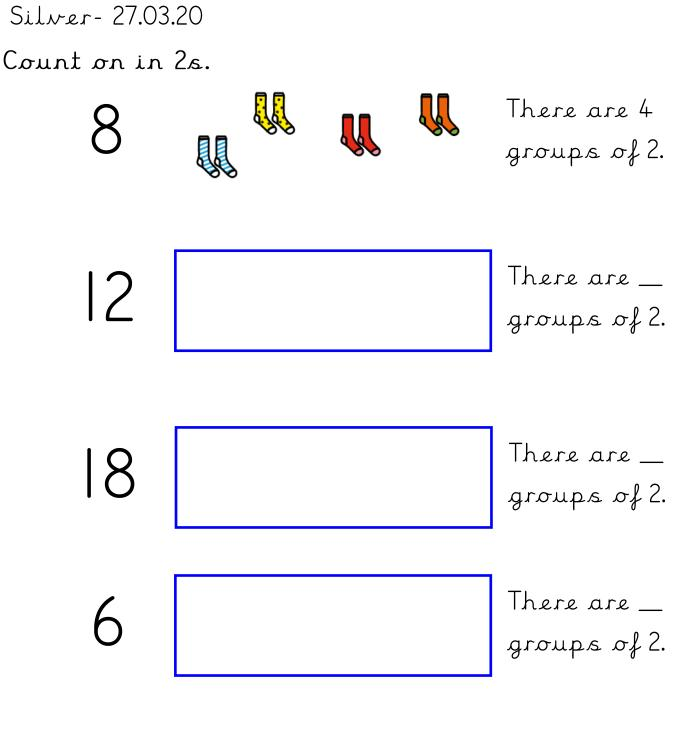
|2, |3, |4, \_\_\_, \_\_\_, \_\_\_

7, 8, 9, \_\_\_, \_\_\_, \_\_\_

10, 9, 8, \_\_\_\_, \_\_\_\_, \_\_\_\_

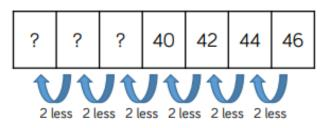
18, 17, 16, \_\_\_, \_\_\_, \_\_\_

Can you make up your own pattern? Now practise counting on and back in ones, starting at different numbers!



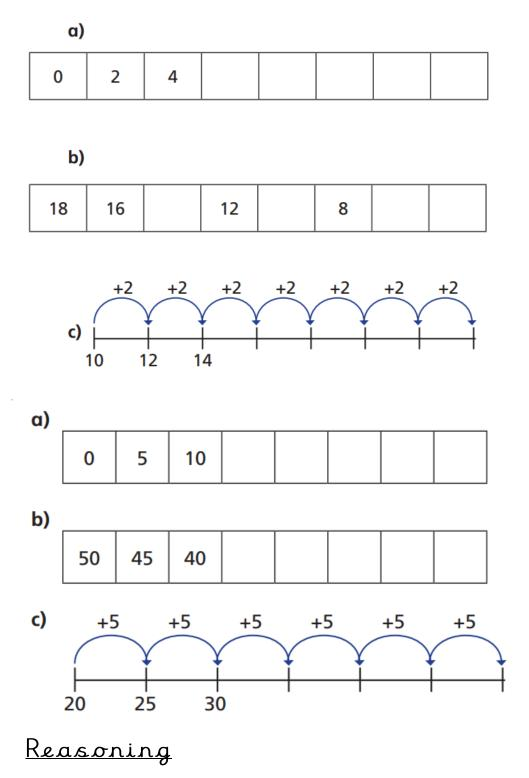
Reasoning

Count in 2s backwards to complete the number track.

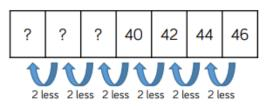


If you continue counting, will you say the number 25?

### Gold- 27.03.20 Count on in 2s and 5s.



Count in 2s backwards to complete the number track.



If you continue counting, will you say the number 25?

Odd One Out 25 27 45

Which is the odd one out? Explain your answer.

Bronze-Phonics

### rain

train

# paint

# sail

wait

nail

## main

#### Phonics Silver/Gold

Can you read all of the alien (nonsense) words and all of the real words?

Challenge-can you find the hidden alien word?

ulb 🐇	glued
crab	dack 쑀
chob 🛓	zoom
fresh	nurt 🌱
keam 🔬	whape
cloaks	braft 😈
scrap	thrant
strow 👹	midnight

There are.....real words.

There are.....alien words.

The hidden alien word is.....

### Art Drawing Techniques

Adding Textures- We can use our pencil to draw different patterns. This creates different textures.



Image from Twinkl

Adding Tone-We can use our pencil to create light and dark by shading. To create light spaces we press on very lightly. To create darker spaces we add more pressure with our pencil.

